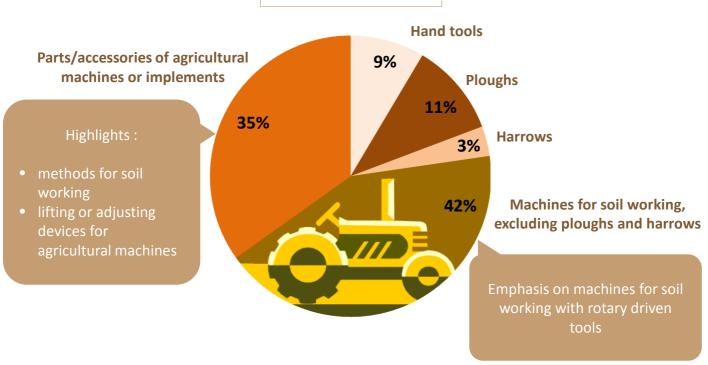


AGRICULTURAL MACHINERY 1

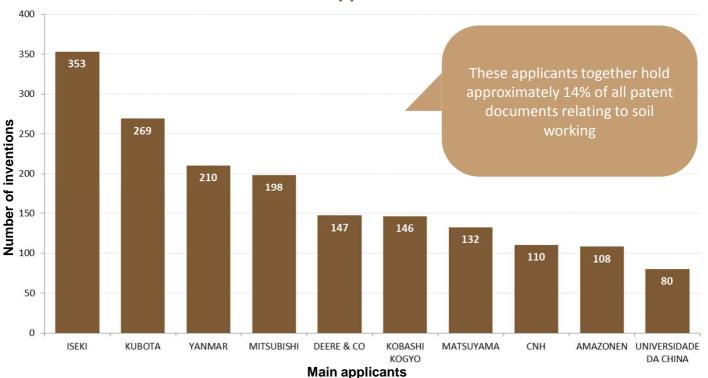
Soil working: 2009-2013

Technological areas in patent documents





Main applicants



^{*} The figure inserted in the chart is available in the Microsoft Office 2010.

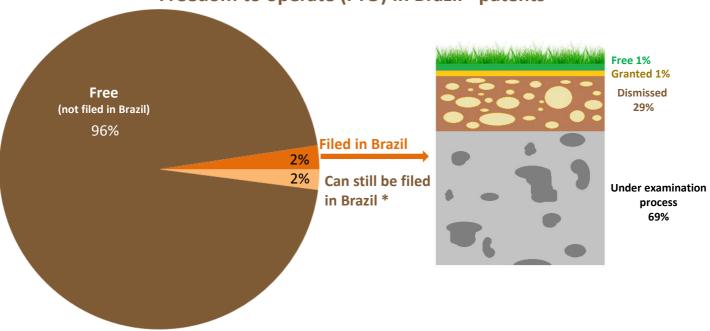
For more information, visit INPI website www.inpi.gov.br (extended Radar) or contact us by email radartecnologico@inpi.gov.br.



AGRICULTURAL MACHINERY 1

Soil working: 2009-2013

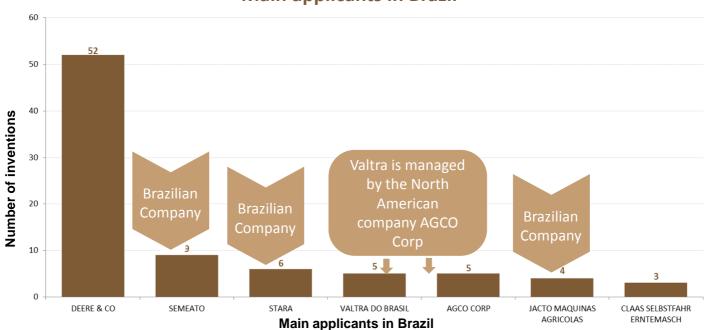
Freedom to operate (FTO) in Brazil - patents



Total: 17,318 inventions - nearly 96% of the inventions are free to be exploited in Brazil.

The data used for this analysis is updated until 21/10/2014 – RPI** number: 2285

Main applicants in Brazil



^{*}The amount of documents that can still be filed in Brazil is estimated taking into account the Patent Cooperation Treaty agreement, PCT, managed by World Intellectual Property Organization, WIPO (avaliable on: www.wipo.int).

**INPI-BR gazette.