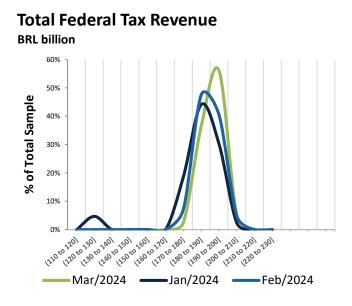
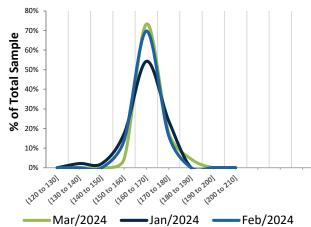
#### Frequency Distribution - Forecasts for: March-24



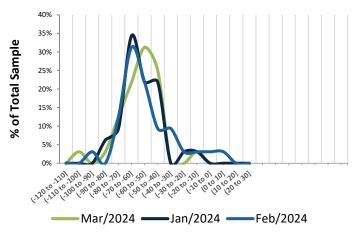
**Central Govt Total Expenditure** 

**BRL** billion

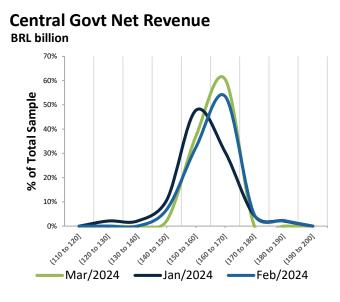


## **Central Govt Fiscal Balance**

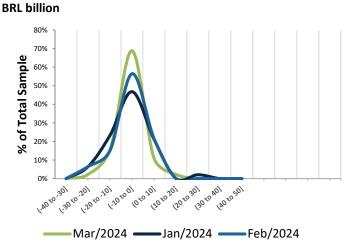
**BRL** billion



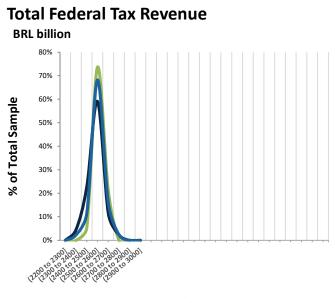
\*The surveys are conducted in a monthly basis and the market forecasters must post their estimates up to the 5th work day of the month. \*\* The character "(" means that the value does not belong to the interval, while the character "]" means the value does belong to the interval.



**Central Govt Primary Balance** 

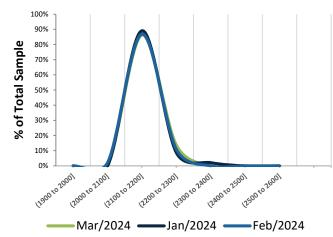


#### **Frequency Distribution - Forecasts for 2024**

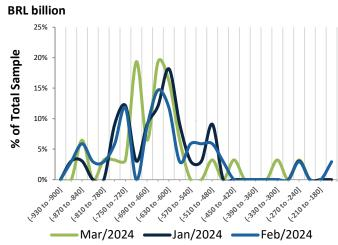


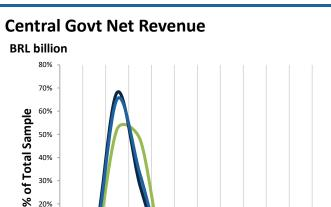
Mar/2024 — Jan/2024 — Feb/2024

### **Central Govt Total Expenditure BRL** billion



## **Central Govt Fiscal Balance**





## **Central Govt Primary Balance**

120001021001 1,1900,10,20001

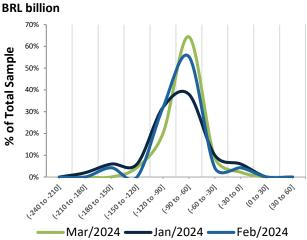
12100102001 122001023001 12300 20 20001

20%

10%

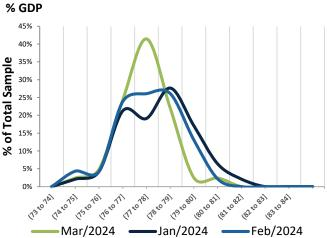
0%

1180010 19001



Mar/2024 — Jan/2024 — Feb/2024

# **General Govt Gross Debt**



\*The surveys are conducted in a monthly basis and the market forecasters must post their estimates up to the 5th work day of the month.

\*\* The character "(" means that the value does not belong to the interval, while the character "]" means the value does belong to the interval.