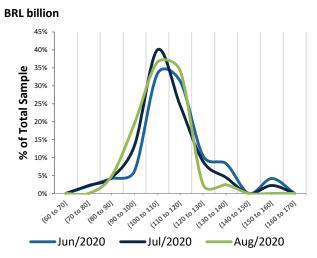
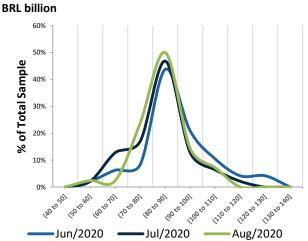
## Frequency Distribution - Forecasts for: August-20

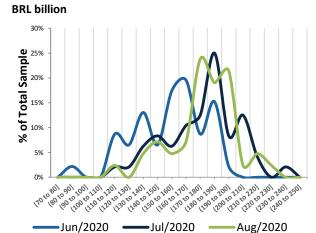
#### **Total Federal Tax Revenue**



# **Central Govt Net Revenue**

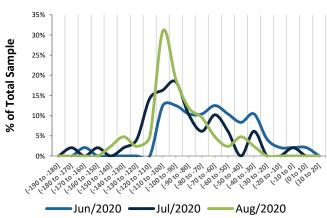


# **Central Govt Total Expenditure**



## **Central Govt Primary Balance**



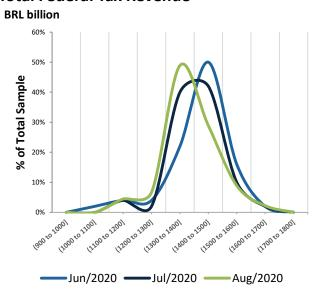


<sup>\*</sup>The surveys are conducted in a monthly basis and the market forecasters must post their estimates up to the 5th work day of the month.

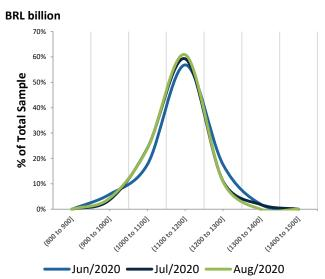
<sup>\*\*</sup> The character "(" means that the value does not belong to the interval, while the character "]" means the value does belong to the interval.

## Frequency Distribution - Forecasts for 2020

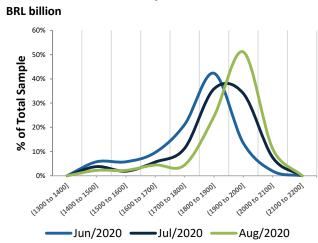
## **Total Federal Tax Revenue**



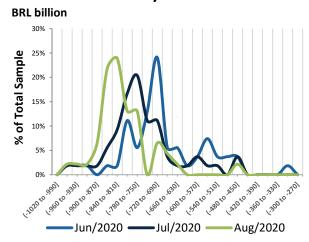
#### **Central Govt Net Revenue**



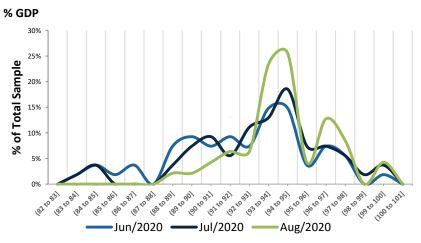
# **Central Govt Total Expenditure**



## **Central Govt Primary Balance**



#### **General Govt Gross Debt**



<sup>\*</sup>The surveys are conducted in a monthly basis and the market forecasters must post their estimates up to the 5th work day of the month.

<sup>\*\*</sup> The character "(" means that the value does not belong to the interval, while the character "]" means the value does belong to the interval.