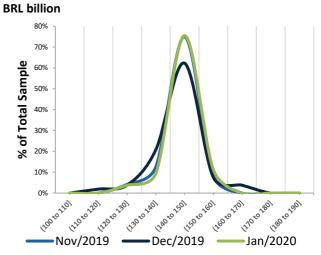


Frequency Distribution - Forecasts for: January-20

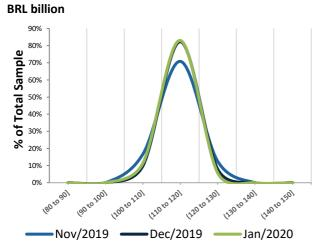
Total Federal Tax Revenue

BRL billion 70% 60% % of Total Sample 50% 40% 30% 20% [140 to 150] (150 to 160) (160 to 170) 170 20 1801 (180 to 1901 (190 to 200) Nov/2019 ——Dec/2019 —Jan/2020

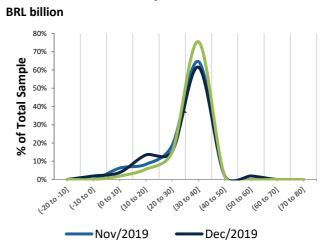
Central Govt Net Revenue



Central Govt Total Expenditure



Central Govt Primary Balance

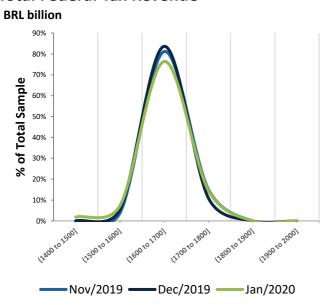


^{*}The surveys are conducted in a monthly basis and the market forecasters must post their estimates up to the 5th work day of the month.

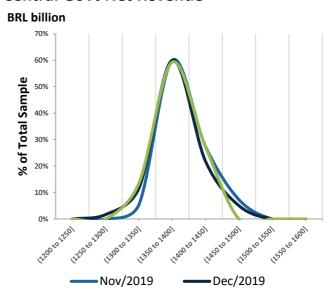
^{**} The character "(" means that the value does not belong to the interval, while the character "]" means the value does belong to the interval.

Frequency Distribution - Forecasts for 2020

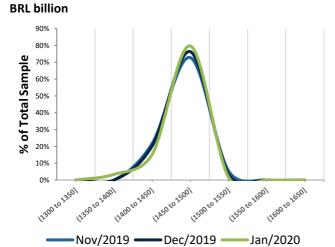
Total Federal Tax Revenue



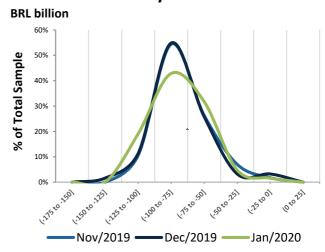
Central Govt Net Revenue



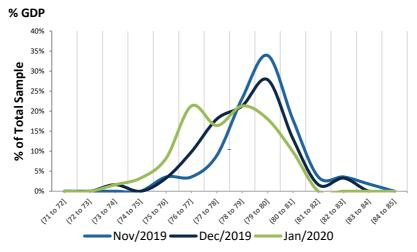
Central Govt Total Expenditure



Central Govt Primary Balance



General Govt Gross Debt



^{*}The surveys are conducted in a monthly basis and the market forecasters must post their estimates up to the 5th work day of the month.

^{**} The character "(" means that the value does not belong to the interval, while the character "]" means the value does belong to the interval.