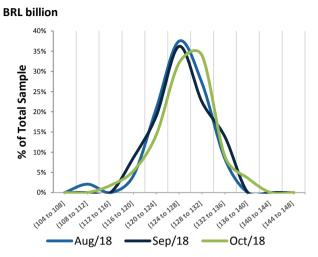


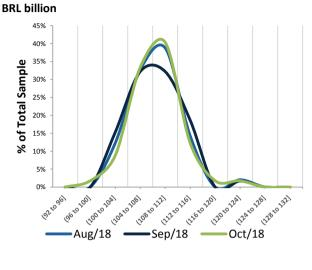


Frequency Distribution - Forecasts for: October-18

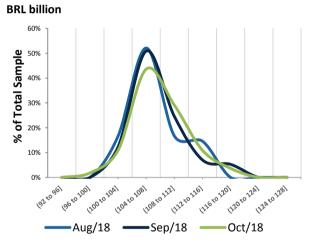
Total Federal Tax Revenue



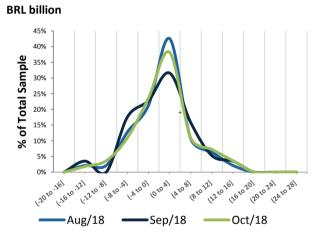
Central Govt Net Revenue



Central Govt Total Expenditure



Central Govt Primary Balance



^{*}The surveys are conducted in a monthly basis and the market forecasters must post their estimates up to the 5th work day of the month.

^{**} The character "(" means that the value does not belong to the interval, while the character "]" means the value does belong to the interval.

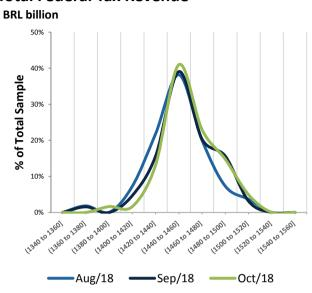
^{***} Revised and updated on 11/20/2018



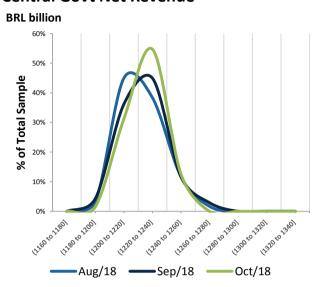


Frequency Distribution - Forecasts for 2018

Total Federal Tax Revenue

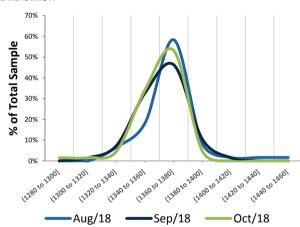


Central Govt Net Revenue



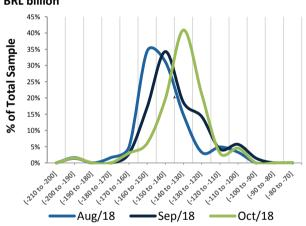
Central Govt Total Expenditure



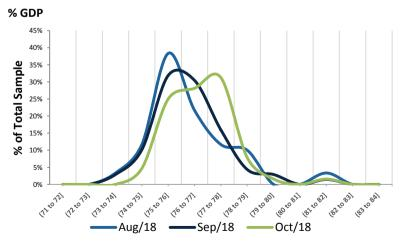


Central Govt Primary Balance





General Govt Gross Debt



^{*}The surveys are conducted in a monthly basis and the market forecasters must post their estimates up to the 5th work day of the month.

^{**} The character "(" means that the value does not belong to the interval, while the character ")" means the value does belong to the interval.

^{***} Revised and updated on 11/20/2018